Accessing C2K MY-SCHOOL + Google Classroom from Home

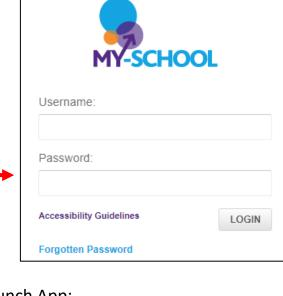
1) To access school materials via C2K and Google Classroom, please use **Chrome** as your web browser.

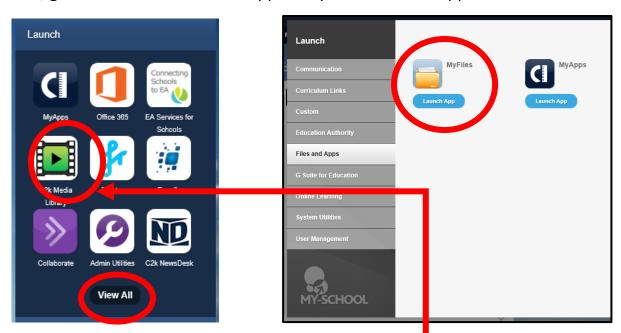
2) Make sure the previous user has signed out of their Google account by clicking on the initials at the top right of a Google search page and clicking **Sign out**:

3) To access **C2K MY-SCHOOL** remotely, go to https://www.c2kschools.net/ and log in with your C2K username and password:

If your browser prompts you to **Save Password,** choose **Never**.

4) To access documents from **My Documents** or Shared Resources, go to: View All > Files and Apps > MyFiles > Launch App:





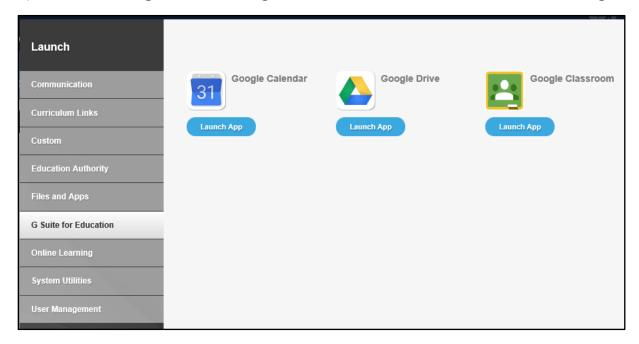
Pupils should be able to access their Home Drive and Shared any files from there:

5) Pupils can access **Fronter** through their MY-SCHOOL• homepage

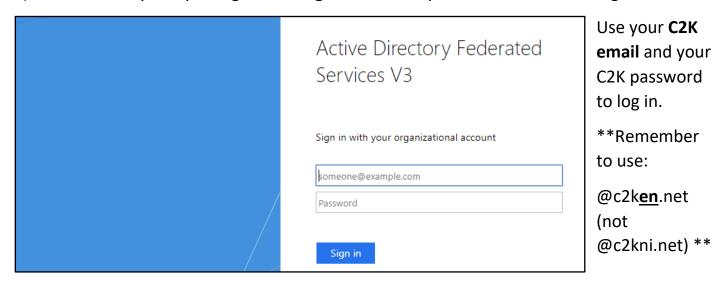
Resources and can download



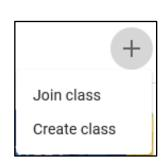
6) To access **Google Classroom**, go to: View All > G Suite for Education > Google Classroom:

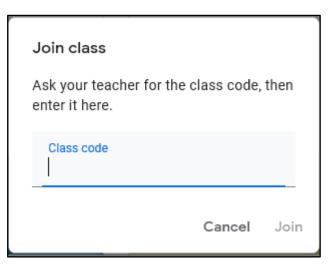


7) The first time you try to log in to **Google Classroom** you will see the following screen:



8) To join a class, click on + on top right > Join class > and enter the class code:

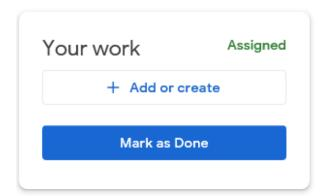


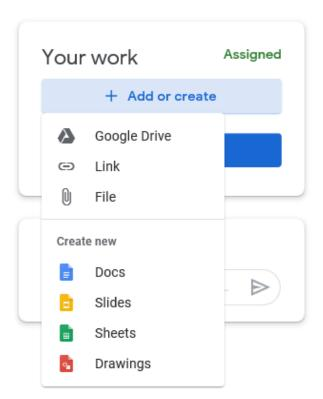


9) Teachers may have set up their Google Classroom to allow pupils to post **questions** or **comments**, but this is a learning environment and should not be used for pupils to chat off-task with each other:



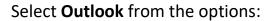
10) To submit work, click on the relevant post on Google Classroom > + Add or create > Create new > and select Docs / Slides / Sheets. (Please do not choose 'File' and upload a Microsoft Document / PowerPoint / Excel spreadsheet. Use the Google Apps for submitting work.)





11) To access your **C2K email** click on **Office 365** on your C2K MY-SCHOOL home page:

If you get a 'Stay signed in?' message, select No.







- 12) To log out of **Office**, click on your initials within the green circle at the top right-hand corner of your screen and select **Sign out**.
- 13) To log out of My School, select Log Out at the top right-hand corner of your screen:

You should do this at the end of each session.